

November 10, 2022

То	То
Listing Department	Listing Department
BSE Limited,	National Stock Exchange of India Limited,
Phiroze Jeejeebhoy Towers,	Exchange Plaza, 5th Floor,
Dalal Street, Fort,	Plot no. C/1, G Block,
Mumbai - 400 001	Bandra Kurla Complex, Bandra (E),
	Mumbai - 400 051
Scrip Code: 539658	Scrip Code: TEAMLEASE

Dear Sir/Madam,

- **Sub:** Investor Presentation on Financial Results for Q2'FY23 of TeamLease Services Limited (TeamLease/the Company)
- **Ref:** Regulation 30 and Regulation 46 of the SEBI (Listing Obligations and Disclosure Requirements) (LODR) Regulations, 2015

In compliance with the provisions of Regulation 30 of the SEBI LODR Regulations, 2015 please find enclosed the 'Investor Presentation Q2'FY23' towards Financial Results update for Q2'FY23 for TeamLease Services Limited.

Further, in compliance with the provisions of Regulation 46 of the SEBI LODR we shall upload the above on our Company's website <u>https://group.teamlease.com/</u> for information of our Shareholders/Public.

This is in furtherance of our intimation dated October 14, 2022 pertaining to Conference Call with Investors on Q2'FY23 Results.

Kindly take the above said information on record as per the requirement of SEBI LODR Regulations, 2015.

Thanking You. Yours faithfully, For **TeamLease Services Limited** 

Alaka Chanda Company Secretary and Compliance Officer Encl: As above

\*Re-uploading the deck to address the formatting/alignment error in Slide 5 on % Margin.





BSE: 539658 | NSE: TEAMLEASE | ISIN: INE985S01024

https://group.teamlease.com | Wednesday, November 9, 2022





https://group.teamlease.com



# **Key Performance Highlights**

#### **September 30, 2022**



At the group level, revenue grew over 29% on a YoY basis & 4% QoQ. PBT improved from Rs27cr in Q2FY22 to Rs.32cr in Q2FY23. EBITDA margins have improved on QoQ basis.

03

04

**Degree Apprenticeship (NETAP):** headcount is up by ~3k in Q2FY23. Headcount grew by 4% on a QoQ basis. PAPM has remained flat on a QoQ basis and FTE productivity has marginally improved from Q1FY23 to Q2FY23.

05

06

02

**General Staffing:** We have added net ~5k headcount in Q2FY23 with growth of 2% on QoQ basis and 22% on YoY basis. Revenue up 5% QoQ and 31% on YoY basis. **IT Staffing:** headcount down by 9% on QoQ basis. Revenue is down by 3% on QoQ basis and up 5% YoY.

Skills business have been reclassified from operating segment to non-operating segment because of which unallocated EBITDA is impacted by Rs.4cr.



• TeamLease

\*All Numbers are in ₹ Crores except for margins

Standalone Performance	Q2FY23	Q1FY23	QoQ Growth %	Q2FY22	YoY Growth %	H1FY23	H1FY22	YoY Growth %
Total Revenue	1,721	1,630	6%	1,342	28%	3,352	2,591	29%
Operating Revenue	1,708	1,616	6%	1,333	28%	3,324	2,574	29%
EBITDA (before exceptional)	20	14	45%	21	-5%	34	41	-17%
EBITDA margin	1.2%	0.9%		1.6%		1.0%	1.6%	
PBT (before exceptional)	27	23	16%	23	18%	50	47	6%
PBT margin	1.6%	1.4%		1.7%		1.5%	1.8%	
PBT /(Loss) (after exceptional)	27	23	16%	(52)	NC	50	(30)	NC
Profit after Tax / (Loss)	26	23	11%	(53)		49	(31)	
PAT margin	1.5%	1.4%		-4.0%	NC	1.5%	-1.2%	NC
EPS (Basic and Diluted) - Rs.	15	14		-31		29	-18	
Consolidated Performance	Q2FY23	Q1FY23	QoQ Growth %	Q2FY22	YoY Growth %	H1FY23	H1FY22	YoY Growth %
Headcount	3,01,444	2,94,907	2%	2,51,200	20%	3,01,444	2,51,200	20%
Total Revenue	1,967	1,892	4%	1,529	29%	3,859	2,910	33%
Operating Revenue	1,955	1,879	4%	1,524	28%	3,834	2,900	32%
EBITDA (before exceptional)	32	25	25%	34	-7%	57	64	-11%
EBITDA margin	1.6%	1.3%		2.2%		1.5%	2.2%	
PBT (before exceptional)	32	28	15%	27	19%	60	51	18%
PBT margin	1.6%	1.5%		1.8%		1.6%	1.8%	
PBT /(Loss) (after exceptional)	32	28	15%	(48)	NC	60	(21)	NC
Profit after Tax / (Loss)	32	27	19%	(49)		58	(22)	
PAT margin	1.6%	1.4%		-3.2%	NC	1.5%	-0.8%	NC
EPS (Basic and Diluted) - Rs.	18	16		-29		34	-13	

4

# **Consolidated Segment Results**



#### \*All Numbers are in ₹ Crores except for margins

Particulars	Q2FY23	Q1FY23	QoQ Growth %	Q2FY22	YoY Growth %	H1FY23	H1FY22	YoY Growth %
Revenue:								
General Staffing and Allied Services	1,783	1,704	5%	1,364	31%	3,487	2,603	34%
Specialised Staffing Services	141	144	-3%	134	5%	285	249	15%
Other HR Services	31	31	0%	26	20%	62	48	28%
Total Income from Operations	1,955	1,879	4%	1,524	28%	3,834	2,900	32%
EBITDA:								
General Staffing and Allied Services	31	27	17%	24	31%	58	48	21%
Specialised Staffing Services	13	13	0%	12	4%	25	23	12%
Other HR Services	1	0	540%	1	-22%	2	0	287%
Total EBITDA (excluding unallocated)	32	25	25%	34	-7%	57	64	-11%
EBITDA Margin								
General Staffing and Allied Services	1.7%	1.6%		1.7%		1.7%	1.8%	
Specialised Staffing Services	9.0%	8.8%		9.1%		8.9%	9.1%	
Other HR Services	4.5%	0.7%		4.4%		2.6%	0.9%	

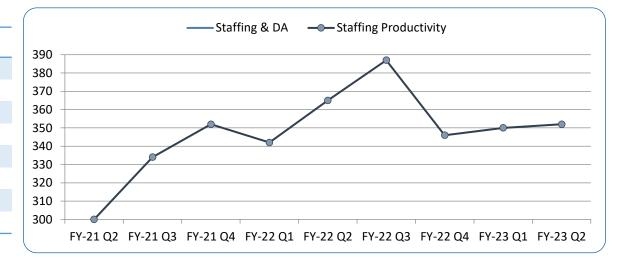


### **Headcount & Productivity**

Quarter	General Staffing Associates	DA	Specialized Staffing	Total Headcount
FY-21 Q3	1,52,773	52,000	7,166	2,11,939
FY-21 Q4	1,59,955	61,086	7,109	2,28,150
FY-22 Q1	1,60,014	58,142	7,817	2,25,973
FY-22 Q2	1,74,075	68,448	8,713	2,51,236
FY-22 Q3	1,89,560	74,800	9,140	2,73,500
FY-22 Q4	1,94,650	81,110	9,470	2,85,230
FY-23 Q1	2,08,260	76,847	9,800	2,94,907
FY-23 Q2	2,12,969	79,592	8,883	3.01.444

#### **FTE Productivity – Staffing and DA**

Quarter	Headcount	Core Employees	Productivity
FY-21 Q3	204773	612	334
FY-21 Q4	221041	628	352
FY-22 Q1	218156	633	342
FY-22 Q2	242523	662	365
FY-22 Q3	264360	682	387
FY-22 Q4	275760	794	346
FY-23 Q1	285107	813	350
FY-23 Q2	292561	828	352





#### **Company Profile**

TeamLease Services is one of India's leading human resource company offering a range of solutions to 3500+ employers for their hiring, productivity and scale challenges. A Fortune India 500 company listed on the NSE & BSE, TeamLease has hired 19 lakhs+ people over the last 21 years. One of India's fastest growing employers, TeamLease also operates India's first Vocational University and India's fastest growing PPP Degree Apprenticeship Program. The Company offers solutions to large, medium and small clients across the 3Es of employment (over 2.2 lakhs employees), employability (over 5 lakhs students) and Ease-of-Business 1000 employers). doing (over In FY2015, TeamLease rolled out DA (Degree Apprenticeship ) to provide on-the-job training to apprentices.



7



# **Our Services**



General Staffing



IT Staffing



Telecom Staffing



Hiring



Compliance and Payroll Services



Degree Apprenticeship (DA)



Learning Services



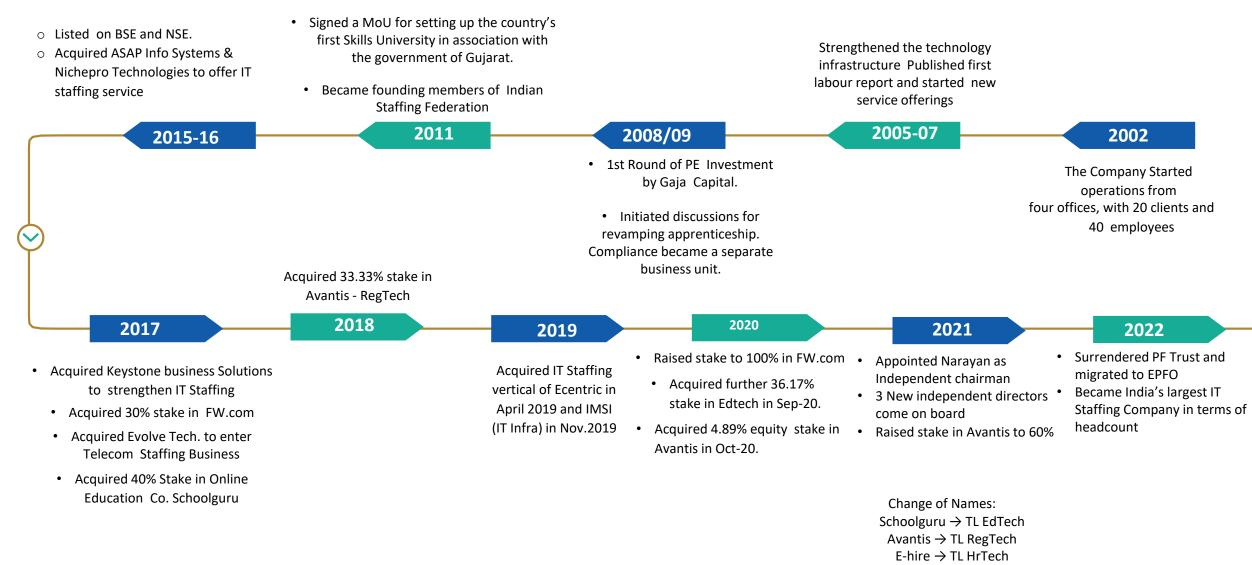
Skill University

# JeamLease Overview

• • • TeamLease Furing hole to Work	3,500+	3.0 Lakhs +	7,500+	5 Lakhs+
India's Leading Human Capital Management company	<b>Clients</b> across the spectrum of business with 1000+ digital engagements	Associates/ trainees, making us one of the largest private sector employer	Locations across 28 states	Students across TL Skill University & TL EdTech
29%	19 Lakhs	2 Lakhs	21 years	50k net addition
evenue growth YoY basis	People hired till date	Open Jobs everyday	Founded 2001 IPO 2016	YoY comparison

# **Our Journey**

10





### **Our Board of Directors**



Manish Sabharwal Executive Vice-Chairman



Ashok Reddy Managing Director & CEO



Narayan Ramachandran Non-Executive Chairman and Lead Independent Director



Latika Pradhan Independent Director & AC Chairperson



V. Raghunathan Independent Director



Zarir Batliwala Independent Director



Rituparna Chakraborty Executive Director



Mekin Maheshwari Independent Director



Subramaniam Somasundaram Independent Director



Meenakshi Nevatia Independent Director



# **Our Vision**



#### Vision

Our Long term philosophy and goals are best reflected by our purpose of "Putting India to Work"



#### **Our contribution**

Our vision has been at the forefront of our existence, helping us employ, **"One Indian"** every 5 minutes over the past many years.



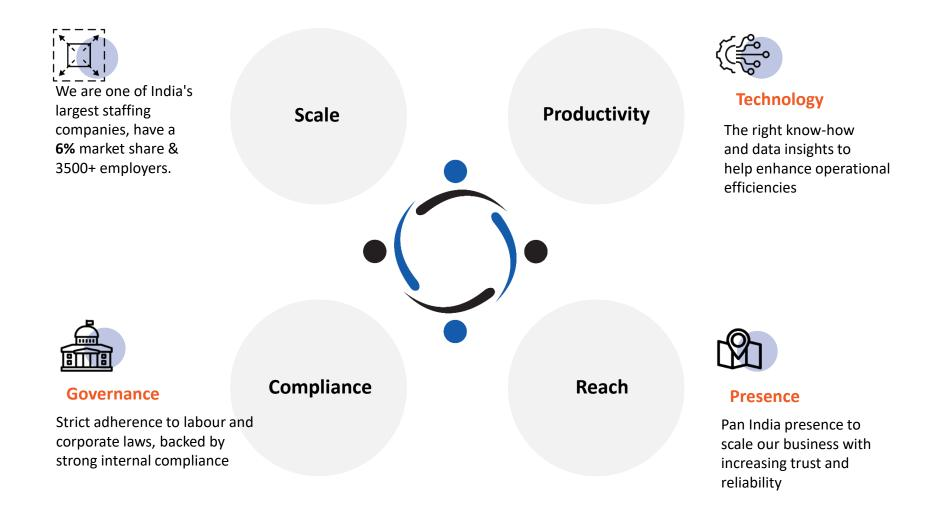
### The Future that we

#### see

Our goal is to become the largest Private sector employer of India, largest staffing company in the world by headcount.

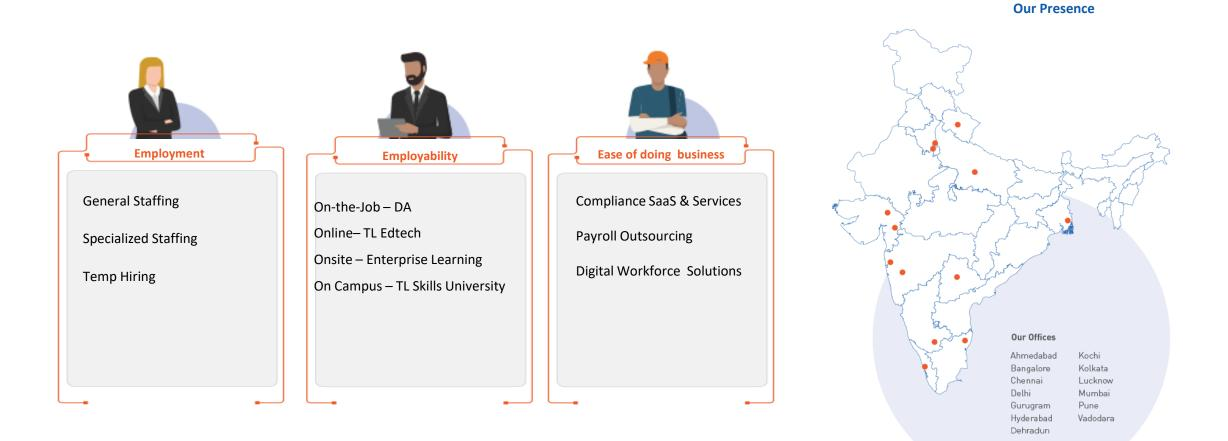


## **Key Value Drivers**





## **Our Business Focus Areas**






# **Our Strategy**




Growth



Margin Expansion



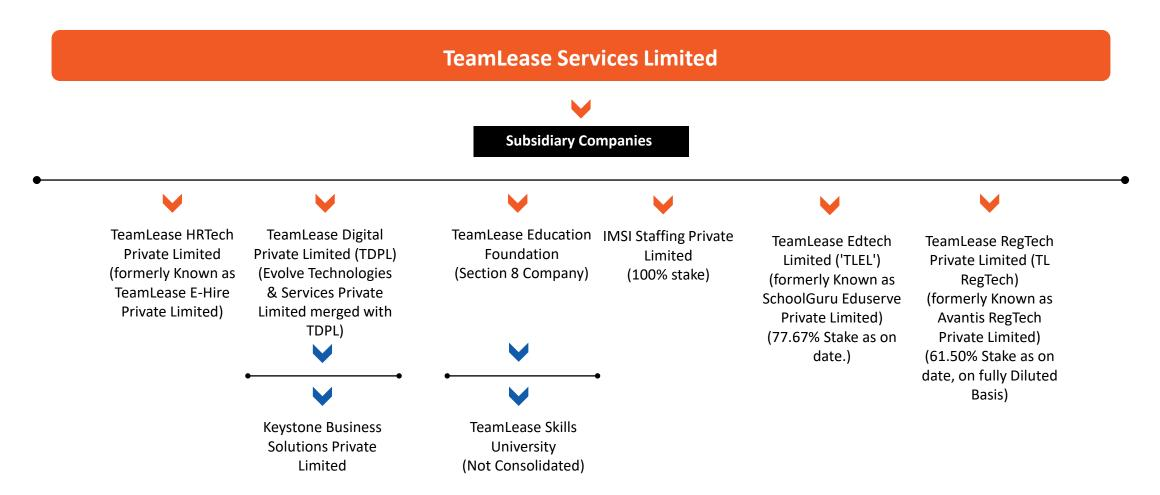
Capital Frugality



Governance

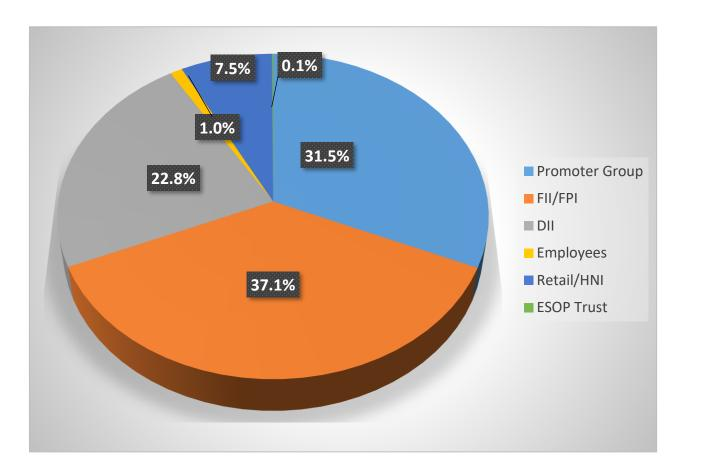


#### **TeamLease Group Structure**





# **Shareholding Structure**





# Disclaimer

This presentation has been prepared by TeamLease Services Limited ("Company") solely for information purposes without any regard to any specific objectives, financial situations or informational needs of any particular person. This presentation may not be copied, distributed or disseminated, directly or indirectly, in any manner. Failure to comply with this directive may result in a violation of the applicable law in certain jurisdictions. By reviewing this presentation, you agree to be bound by the restrictions contained herein, and to maintain absolute confidentiality, regarding the information disclosed in these materials.

This presentation does not constitute or form part of and should not be construed as, directly or indirectly, any offer or invitation or inducement to sell or issue, or any solicitation of any offer to purchase or subscribe for, any securities of the Company by any person in any jurisdiction, including in India, nor shall it or any part of it or the fact of its distribution form the basis of, or be relied on in connection with, any investment decision or any contract or commitment therefor.

This presentation contains statements that constitute forward looking statements. These statements include descriptions regarding the intent, belief or current expectations of the Company or its directors and officers with respect to the results of operations and financial condition of the Company. These statements can be recognized by the use of words such as "expects", "plans", 'will", "estimates", "projects", or other words of similar meaning. Such forward-looking statements are not guarantees of future performance and involve risks and uncertainties, and actual results may differ materially from those in such forward-looking statements as a result of various factors and assumptions which the Company believes to be reasonable in light of its operating experience in recent years. The risks and uncertainties, regarding fluctuations in earnings, our ability to manage growth, competition, government policies, regulations, etc. The Company does not undertake any obligation to revise or update any forward-looking statement that may be made from time to time by or on behalf of the Company including to reflect actual results, changes in assumptions or changes in factors affecting these statements. Given these risks, uncertainties and other factors, viewers of this presentation are cautioned not to place undue reliance on these forward-looking statements

This presentation is not a complete description of the Company and may not be all inclusive and may not contain all of the information that you may consider material. The information contained in this presentation has not been independently verified. No representation, warranty, guarantee or undertaking, express or implied, is or will be made as to, and no reliance should be placed on, the accuracy, completeness, correctness or fairness of the information, estimates, projections and opinions contained in this presentation. Viewers of this presentation must make their own assessment of the relevance, accuracy and adequacy of the information contained in this presentation and must make such independent investigation as they may consider necessary or appropriate for such purpose. Such information and opinions are in all events not current after the date of this presentation. Further, past performance is not necessarily indicative of future results. Any opinions expressed in this presentation, or the contents of this presentation are subject to change without notice. This presentation should not be construed as legal, tax, accounting, investment or other advice.

Any person placing reliance on the information contained in this presentation or any other communication by the Company does so at his or her own risk and none of the Company nor any of its affiliates, advisers or representatives, any placement agent, promoters or any other persons that may participate in any offering of any securities of the Company shall have any responsibility or liability whatsoever, whether arising in tort, contract or otherwise, for any errors, omissions, insufficiencies or inaccuracies in such information or opinions or for any loss, cost or damage suffered or incurred howsoever arising, directly or indirectly, from any use of this presentation or its contents or otherwise in connection with this presentation.

This presentation has not been and will not be registered as a prospectus with any Registrar of Companies in India. This presentation is not a prospectus, a statement in lieu of a prospectus, an offering circular, an advertisement, a private placement offer letter or an offer document under the Companies Act, 2013 and the rules made thereunder, the Securities and Exchange Board of India (Issue of Capital and Disclosure Requirements) Regulations, 2009, as amended, or any other applicable law.



# **THANK YOU**

BSE: 539658 | NSE: TEAMLEASE | ISIN: INE985S01024 | CIN: L74140KA2000PLC118395

https://group.teamlease.com | Wednesday, November 9, 2022